Features

General

- Based on the ARM[®] SC100[™] SecureCore[™] 32-bit RISC Processor
- Two Instruction Sets
 - ARM High-performance 32-bit Instruction Set
 - Thumb[®] High-code-density 16-bit Instruction Set
- Von Neumann Load/Store Architecture
 - Single 32-bit Data Bus for Instructions and Data
- · 3-stage Pipeline Architecture
 - Fetch, Decode, and Execute Stages
- · 8-bit, 16-bit, and 32-bit Data Types
- On-chip Programmable System Clock up to 50MHz
- Very Low Power Consumption
 - Industry Leader in MIPS/Watt
 - Low power Idle and Power down Modes
- Bond Pad Locations Confirming to ISO7816-2
- ESD Protection to ±6000V
- Operating ranges: 1.62V to 5.5V, PC Industry Compatible, GSM/3G Compliant, EMV

Memory

- 192K Bytes of Flash Program Memory and 192K Bytes of Eeprom
 - Typically More than 500,000 Write/Erase Cycles at a Temperature of 25°C
 - 10 Years Data Retention
- EEPROM Erase Only Mode
- Write EEPROM With or Without Autoerase
- 24K Bytes of RAM (2K Bytes shared with AdvX [™] crypto processor)
- · 32K Bytes of ROM dedicated to Atmel's crypto Library

Peripherals

- USB Interface (5 Endpoints)
 - USB V2.0 Full-speed (12Mbps), Suspend/Resume Modes Supported
 - 4 Configurable Endpoints in Addition to Endpoint EP0
 - Dynamic Pull-up Attachment
- USB_IC (Inter Chip) 0.8e Interface
- Serial Peripheral Interface (SPI) Controller (up to 20MHz)
- One ISO 7816 Controller
 - Up to 625kbps at 5 MHz
- Interface for External NAND Flash Memory
- Single Wire Interface (Digital Interface to RF front end chip)
- Two 16-bit Timers
- Random Number Generator (RNG)
- 2-level, 15-vector Interrupt Controller
- Hardware DES and Triple DES (DPA Resistant)
- Checksum Accelerator
- · CRC 16/32 Engine
- 32-bit Cryptographic Accelerator for Public Key Operations
 - RSA, DSA, ECC, Diffie-Hellman
- High performance Hardware Java Card Accelerator

Security

- Dedicated Hardware for Protection Against SPA/DPA Attacks
- Protection Against Physical Attack
- Environmental Protection Systems
- Voltage, Frequency, Light, and Temperature Protection Systems
- Secure Memory Management/ Access Protection/ MPU



32-bit Secure Microcontrollers

AT91SC 192192CT-USB Summary







Development Tools and Software

- Hardware Development Support on the ATV4-91SC Voyager Emulation Platform
- Software Libraries and Bootloader in ATMEL's ROM (Crypto Library and Generic drivers)
- Application Notes

Description

The AT91SC192192CT-USB is a low power, high performance, 32-bit RISC microcontroller with Flash/Eeprom program and data memories and cryptographic accelerator, based on the ARM SC100 advanced secure processor. This general purpose 32-bit processor offers high performance, very low power consumption, and additional features to help combat fraud.

The AT91SC192192CT-USB features 192K bytes of high performance Flash (fast erase/write time, high endurance).

The AT91SC192192CT-USB features 192K bytes of high performance Eeprom (fast erase/write time, high endurance).

The AT91SC192192CT-USB also features a USB full speed 2.0 port to allow very high speed transactions with a USB host terminal. USB interface requires the addition of an external 48MHz resonator.

The AT91SC192192CT-USB features a SPI (Serial Peripheral Interface) port to provide either high speed interface with external terminal or to connect external NOR Flash memory. It also features an interface for NAND Flash memory.

On top of the SC100s MPU, a real hardware firewall can be used to increase the overall security level of the application without intense software development.

The cryptographic accelerator featured in the AT91SC series is the AdvX[™], an N-bit multiplier-accumulator dedicated to performing fast encryption and authentication functions. AdvX is based on a custom 32-bit co-processor, thus enabling fast computation and low power operation. The AdvX in conjuction with controlling firmware running within the SC100 core, supports standard finite arithmetic functions (including RSA, DSA, DH and ECC) and GF(2N).

Unique hardware features significantly accelerate the execution of Java Card Byte Code by removing the common software bottlenecks encountered during the implementation of a Java Virtual Machine.

Additional security features include power and frequency protection logic, logical scrambling on program data and addresses, power analysis countermeasures, and memory access controlled by a supervisor mode.

Pin Configuration

The AT91SC192192CT-USB pinout configuration confirms to the ISO7816-2 interface.

Note: By convention, the \overline{RST} pin corresponds to the RST signal of the ISO7816-3 Protocol, both are active low.)

GND	Ground (reference voltage)	WE	Flash Interface (Write Enable)	
Vcc	Power Supply Input	ALE	Flash Interface (Address Latch Enable)	
ISO I/O0	Input or Output for serial data (ISO7816	CLE	Flash Interface (Command Latch Enable)	
ISO CLK	Clock signal input to external clock operating circuit	CE	Flash Interface (Chip Enable)	
ISO RST	Reset signal input, a low state stops the ARM core	RE	Flash Interface (Read Enable)	
C6	SWP dedicated pin	IO0	Flash Interface IO0	
USB D+	USB D+	IO1	Flash Interface IO1	
USB D-	USB D-	102	Flash Interface IO2	

AT91SC192192CT-USB

USB XIN USB XIN IO3 Flash Interface IO3

USB XOUT USB XOUT SS/IO4 SPI Slave Select/Flash Interface IO4

WP Flash Interface (Write Protect) SCK/IO5 SPI Clock/Flash Interface IO5

MOSI/IO6 SPI Master Output-Slave Input/Flash Interface

106

MISO/IO7 SPI Master Output-Slave Input/Flash Interface

107

Architectural Overview

The SC100 is a 3 stage pipeline, 32-bit RISC processor. It uses a Von Neumann Load/store architecture, this architecture is characterized by a single data and address bus for instruction data. The SC100 processor employs a unique architectural strategy known as Thumb[®], a super reduced instruction set that is ideally suited for high volume applications with memory restrictions, and applications where code density is an important factor. Essentially, the SC100 processor has two instruction sets:

- The standard ARM instruction set using 32-bit instructions and offering maximum performance
- The Thumb instruction set using 16-bit instructions and offering maximum code density

Both instruction sets operate on 8-bit, 16-bit and 32-bit data types.

The Thumb's 16-bit instruction length allows it to achieve almost twice the density of standard ARM code, whilst retaining most of the ARM performance advantage over a traditional 16-bit processor using 16-bit registers. This is possible because the 16-bit Thumb instructions operate on the same 32-bit register set as the 32-bit ARM instruction set. Thumb code can be up to 35% smaller than the equivalent ARM code, whilst providing 160% of the performance of an equivalent ARM processor connected to a 16-bit memory system.





Figure 1 shows the block diagram of the AT91SC192192CT-USB device.

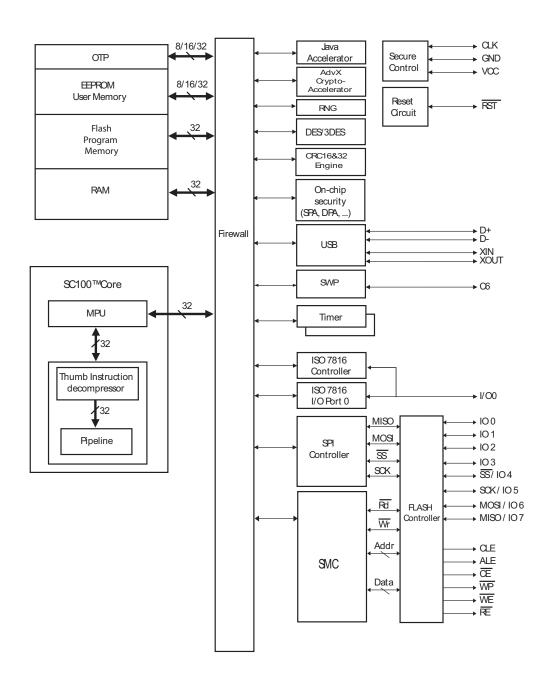


Figure 1. AT91SC192192CT-USB Block Diagram

Figure 2. AT91SC192192CT-USB Pinout (LQFP64)

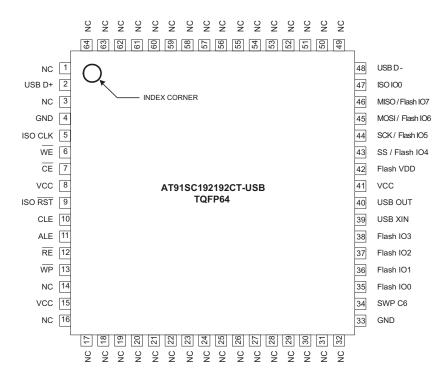
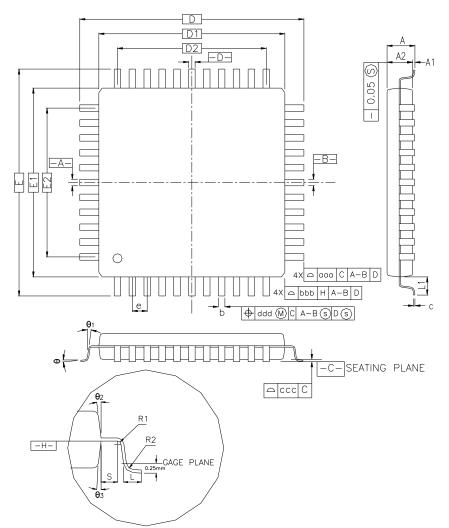




Figure 3. R-LQFP064 Package



COTROL DIMENSIONS ARE IN MILLIMETERS.

SYMBOL	MILLIMETER		INCH				
SIMBUL	MIN.	NOM.	MAX.	MIN.	NOM.	MAX.	
Α		_	1.60	_	_	0.063	
A1	0.05	_	0.15	0.002	_	0.006	
A2	1.35	1.40	1.45	0.053	0.055	0.057	
D	12.00 BSC.		0.472 BSC.				
D1	10.00 BSC.		0.393 BSC.				
Ε	12.0		BSC.		0.472 BSC.		
E1	10.00 BSC.			0.393 BSC.			
R2	0.08	_	0.20	0.003	_	0.008	
R1	0.08	_	_	0.003	_	_	
θ	0°	3.5*	7°	0,	3.5°	7°	
θι	0°	_	_	0,	_		
θг	11*	12*	13°	11'	12*	13*	
θз	11°	12*	13*	11'	12*	13*	
С	0.09	_	0.20	0.004	_	0.008	
L	0.45	0.60	0.75	0.018	0.024	0.030	
L ₁	1.00 REF			0.039 REF			
S	0.20	_	_	0.008	_	_	
b	0.17	0.20	0.27	0.007	0.008	0.011	
е	0.50 BSC.			0.020 BSC.			
D2	7.50			0.295			
E2 7.50			0.295				
	ORM AND POSITION						
aaa	0.20			0.008			
bbb				0.008 0.003			
ccc	0.08			0.003			
ddd	0.08		0.003				



Atmel Corporation

2325 Orchard Parkway San Jose, CA 95131, USA Tel: 1(408) 441-0311 Fax: 1(408) 487-2600

Regional Headquarters

Europe

Atmel Sarl Route des Arsenaux 41 Case Postale 80 CH-1705 Fribourg Switzerland

Tel: (41) 26-426-5555 Fax: (41) 26-426-5500

Asia

Room 1219 Chinachem Golden Plaza 77 Mody Road Tsimshatsui East Kowloon Hong Kong Tel: (852) 2721-9778

Tel: (852) 2721-9778 Fax: (852) 2722-1369

Japan

9F, Tonetsu Shinkawa Bldg. 1-24-8 Shinkawa Chuo-ku, Tokyo 104-0033 Japan

Tel: (81) 3-3523-3551 Fax: (81) 3-3523-7581

Atmel Operations

Memory

2325 Orchard Parkway San Jose, CA 95131, USA Tel: 1(408) 441-0311 Fax: 1(408) 436-4314

Microcontrollers

2325 Orchard Parkway San Jose, CA 95131, USA Tel: 1(408) 441-0311 Fax: 1(408) 436-4314

La Chantrerie BP 70602 44306 Nantes Cedex 3, France Tel: (33) 2-40-18-18-18 Fax: (33) 2-40-18-19-60

ASIC/ASSP/Secure Products

Zone Industrielle 13106 Rousset Cedex, France Tel: (33) 4-42-53-60-00 Fax: (33) 4-42-53-60-01

1150 East Cheyenne Mtn. Blvd. Colorado Springs, CO 80906, USA

Tel: 1(719) 576-3300 Fax: 1(719) 540-1759

Scottish Enterprise Technology Park Maxwell Building East Kilbride G75 0QR, Scotland

Tel: (44) 1355-803-000 Fax: (44) 1355-242-743

RF/Automotive

Theresienstrasse 2 Postfach 3535 74025 Heilbronn, Germany Tel: (49) 71-31-67-0 Fax: (49) 71-31-67-2340

1150 East Cheyenne Mtn. Blvd. Colorado Springs, CO 80906, USA

Tel: 1(719) 576-3300 Fax: 1(719) 540-1759

Biometrics/Imaging/Hi-Rel MPU/ High Speed Converters/RF Datacom

Avenue de Rochepleine BP 123 38521 Saint-Egreve Cedex, France

Tel: (33) 4-76-58-30-00 Fax: (33) 4-76-58-34-80

Literature Requests www.atmel.com/literature

Disclaimer: The information in this document is provided in connection with Atmel products. No license, express or implied, by estoppel or otherwise, to any intellectual property right is granted by this document or in connection with the sale of Atmel products. EXCEPT AS SET FORTH IN ATMEL'S TERMS AND CONDITIONS OF SALE LOCATED ON ATMEL'S WEB SITE, ATMEL ASSUMES NO LIABILITY WHATSOEVER AND DISCLAIMS ANY EXPRESS, IMPLIED OR STATUTORY WARRANTY RELATING TO ITS PRODUCTS INCLUDING, BUT NOT LIMITED TO, THE IMPLIED WARRANTY OF MERCHANTABILITY, FITNESS FOR A PARTICULAR PURPOSE, OR NON-INFRINGEMENT. IN NO EVENT SHALL ATMEL BE LIABLE FOR ANY DIRECT, INDIRECT, CONSEQUENTIAL, PUNITIVE, SPECIAL OR INCIDENTAL DAMAGES (INCLUDING, WITHOUT LIMITATION, DAMAGES FOR LOSS OF PROFITS, BUSINESS INTERRUPTION, OR LOSS OF INFORMATION) ARISING OUT OF THE USE OR INABILITY TO USE THIS DOCUMENT, EVEN IF ATMEL HAS BEEN ADVISED OF THE POSSIBILITY OF SUCH DAMAGES. Atmel makes no representations or warranties with respect to the accuracy or completeness of the contents of this document and reserves the right to make changes to specifications and product descriptions at any time without notice. Atmel does not make any commitment to update the information contained herein. Atmel's products are not intended, authorized, or warranted for use as components in applications intended to support or sustain life.

© Atmel Corporation 2007. All rights reserved. Atmel[®], logo and combinations thereof, Everywhere You Are[®] and others, are registered trademarks or trademarks of Atmel Corporation or its subsidiaries. Other terms and product names may be trademarks of others.

